# Understanding and Managing the Soils of Kona

Jonathan Deenik State Soil Fertility Specialist **Department of Tropical Plant and Soil Sciences** University of Hawaii

University of Hawai'i at Mānoa



#### Soil Nutrient Management for Maui County

College of Tropical Agriculture and Human Resources (CTAHR)

Home	Soil Basics	Soils of Maui	Nutrient Management	References
Home				

#### Introduction

The purpose of this web resource is to provide fundamental concepts for managing nutrients in tropical soils and container crop production. Though basic in principle, the importance of nutrient management cannot be underestimated. If growers are to maximize crop productivity, it is imperative they supply plants with the proper nutrition in both field and greenhouse environments.

The organization of this website consists of four sections:

- Section 1 explores the basic principles that govern crop performance in tropical soils.
- Section 2 discusses the diversity of soils which make up the island of Maui.
- Section 3 focuses on the proper management techniques for maintaining or enhancing the nutrition of tropical soils.
- Section 4 introduces nutrient management strategies for container crop production in soil less media.

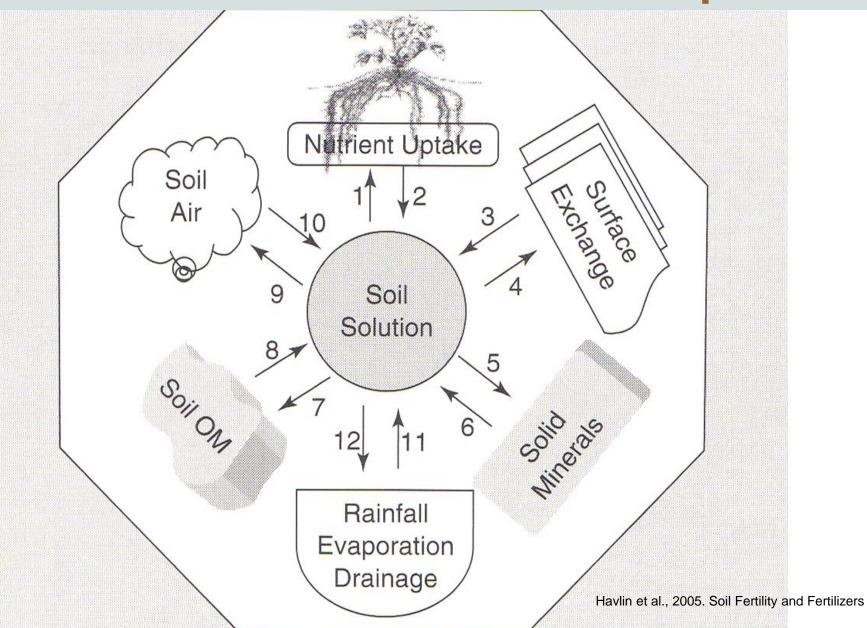
Much of the information provided in this website is unique to Maui. We aim to provide the College of Tropical Agriculture and Human Resources' (CTAHR) clients with resources, knowledge and tools that are easily accessible, comprehensible and useful for properly managing their crops. Despite the localized nature of some information supplied here, much of it can be applied elsewhere in the tropics particularly throughout the Pacific.

#### http://www.ctahr.hawaii.edu/mauisoil/

### <u>Outline</u>

- Importance of Soils
- Soil Diversity
- Clay Minerals and Soil Behavior
- Soil Acidity/Alkalinity
- Soil Organic Matter
- Soil Management

## Soil Plant Relationships




#### Medium for Plant growth

Habitat for Soil organisms



Recycling system



Water supply and purification

Precipitation Intiltration Stream Sround water

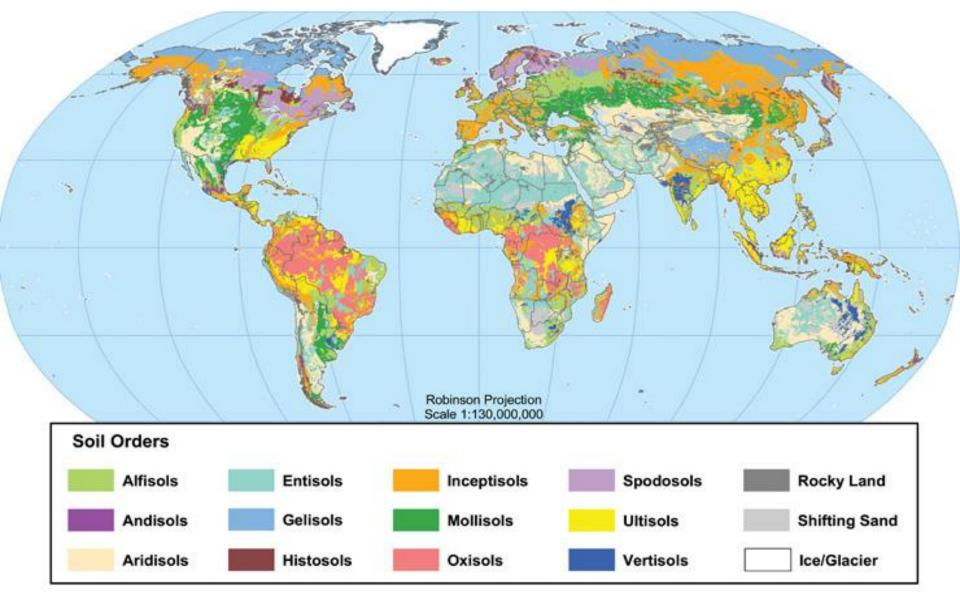
#### 6 Functions of Soil





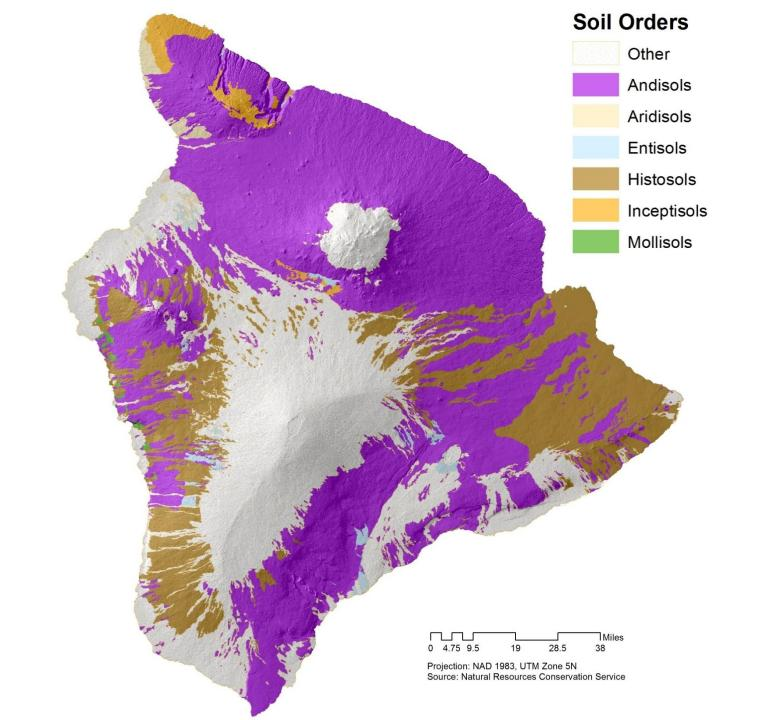
#### **Engineering Medium**

#### **Global Soil Regions**

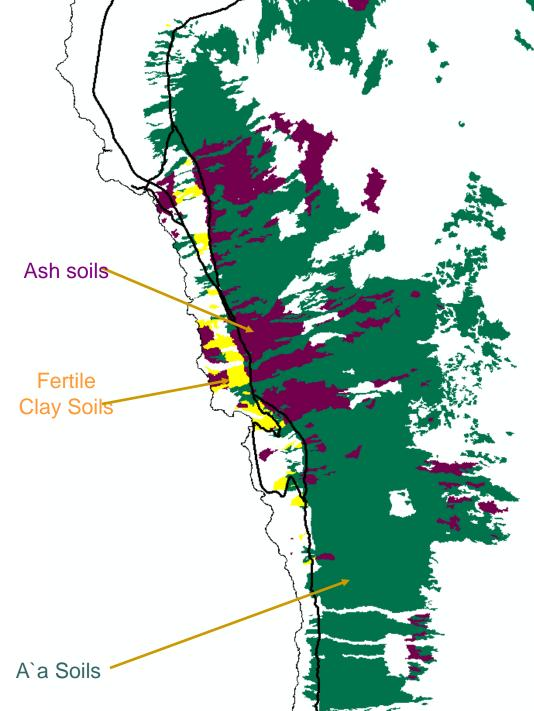




S US Department of Agriculture Natural Resources Conservation Service Soil Survey Division World Soil Resources soils.usda.gov/use/worldsoils







## Soil Formation





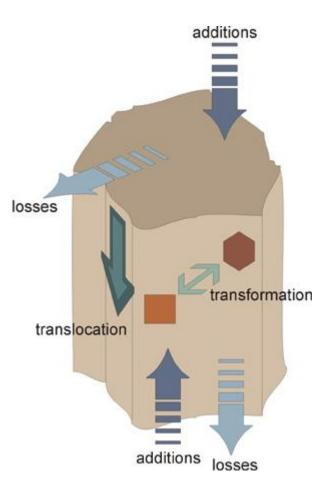


### Factors

- Parent material
- Age
- Climate
- Biota
- Topography

### **Processes**

- Additions
- Transformations
- Translocations
- Losses



## Soil Diversity

Hamakua: infertile ash soil

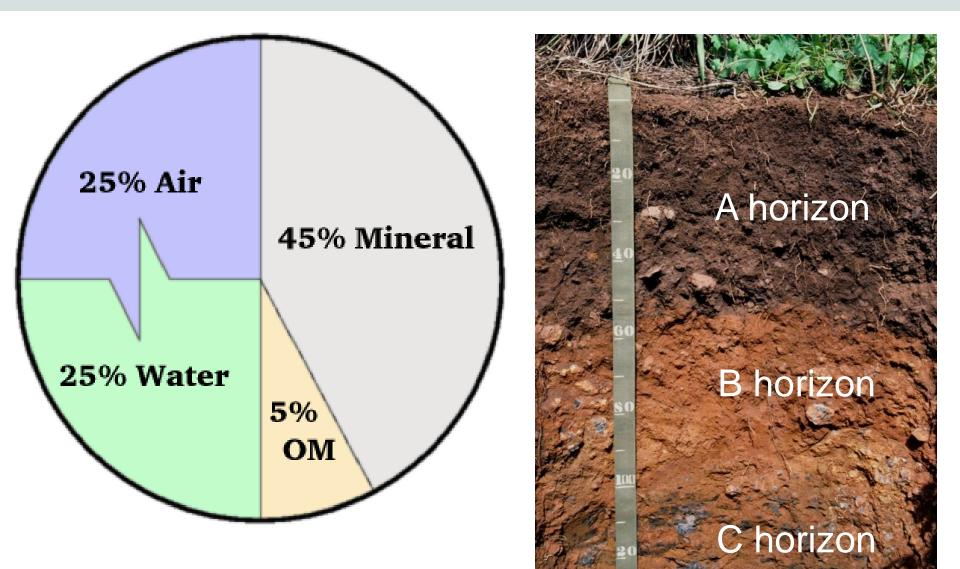
Kohala: fertile clay soils infertile ash soils



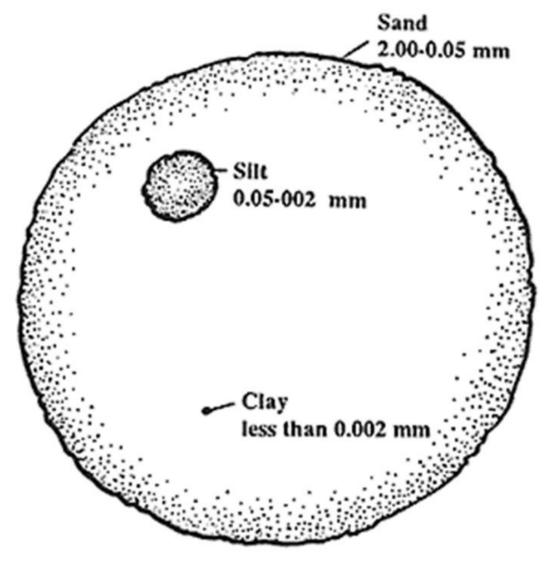
#### Puna/ka`u: a'a/pahoehoe soils

Waimea: fertile, ash soils

## What is Soil?



## Soil Texture




### Clay Properties:

- Microscopic size (<0.002 mm)</li>
  - Extremely high surface area
    - water retention
      - chemical

reactions

- biological activity
- Clay surfaces carry charge (-/+)

## Weathering of Parent Rock




#### **Chemical Weathering**

CaAl<sub>2</sub>Si<sub>2</sub>O<sub>8</sub>



Allophane

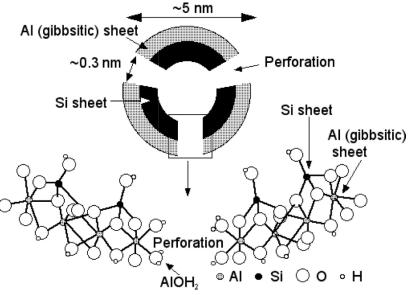
Montmorillonite



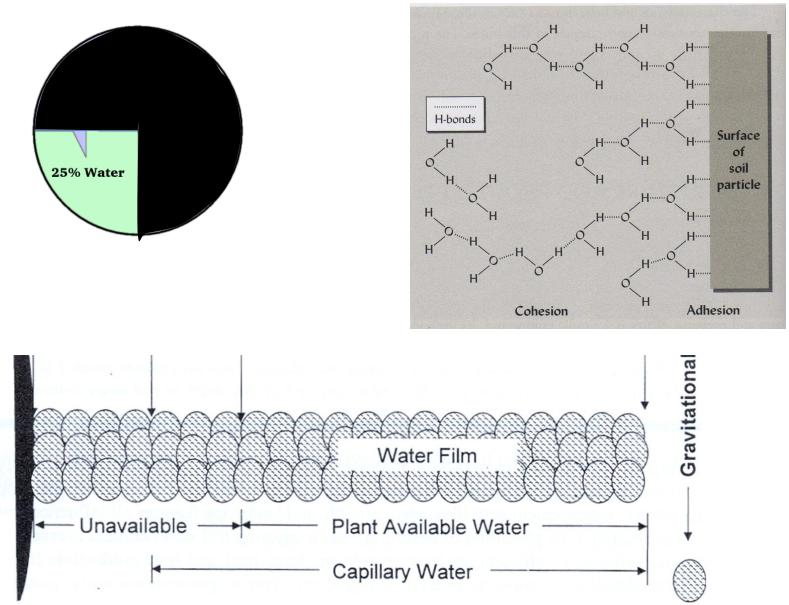
### **Properties of Allophane**

- Tubular structure with both exterior and interior surfaces
- Extremely high surface area >1,000 m<sup>2</sup> per gram
- Very high water holding capacity
- Excellent structure
- High surface charge
- High chemical reactivity

Allophane is the clay mineral in ash soils. It has extermely high surface area




### Soil Water



Soil Particle

### Soil Water Availability





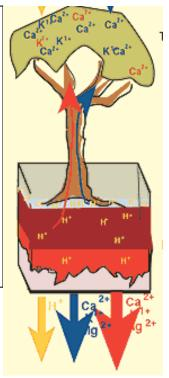
### Too Little Water

- Drought
- Low nutrient availability
- Poor plant growth

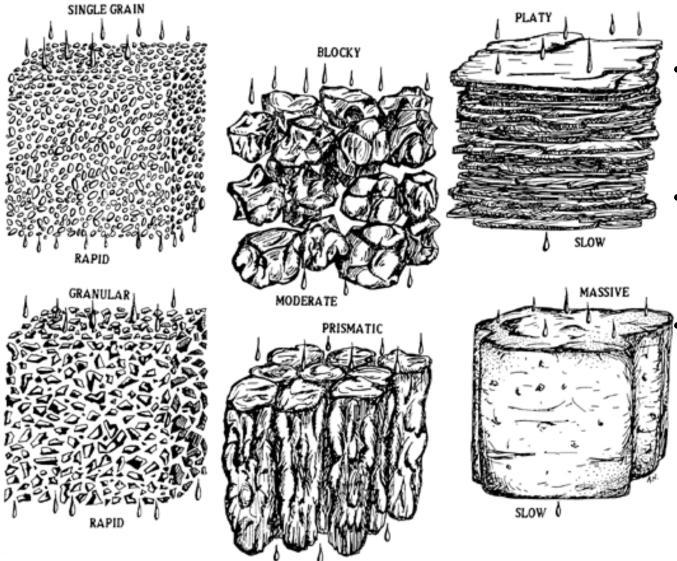
## Too Much Water

- Nutrient leaching
- Nitrogen loss as

$$NO_3^- \longrightarrow N_2O$$



## Soil Structure and Water Flow



MODERATE

- Soils with strong stable aggregates have good drainage
- Aggregate stability depends on clay mineralogy
  - Oxide-rich red soils have strong aggregates with good physical properties

## Soil air

 Oxygen is essential for most life forms. In soil it supports a diverse microbial population and is required for root metabolism




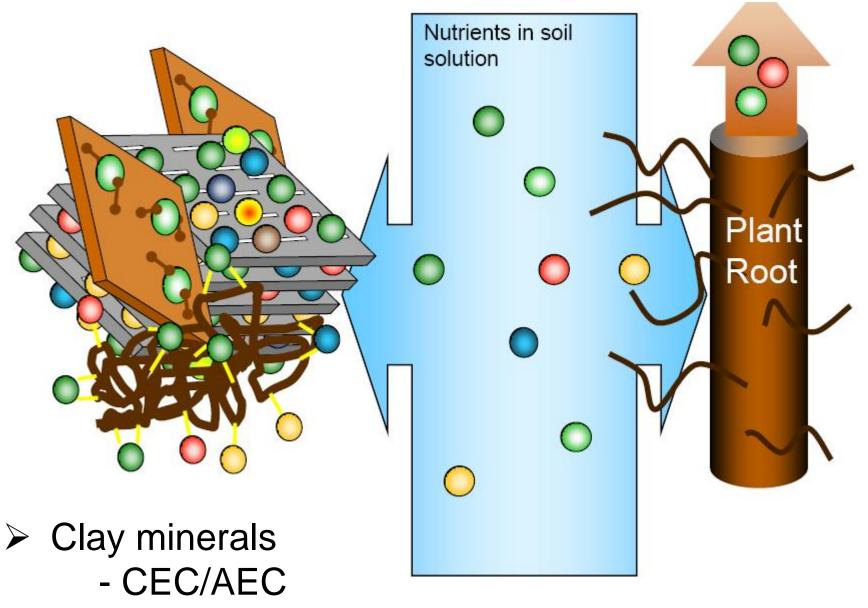
- In waterlogged soil, O<sub>2</sub> is present in very low concentrations creating reducing conditions
  - Gaseous loss of plant available N
  - Increase in toxic levels of Manganese in some soils
  - Fermentation and production of toxic by-products of anaerobic respiration



Loss of plant available N in saturated soils

### **Clay Minerals & Soil Chemical Properties**



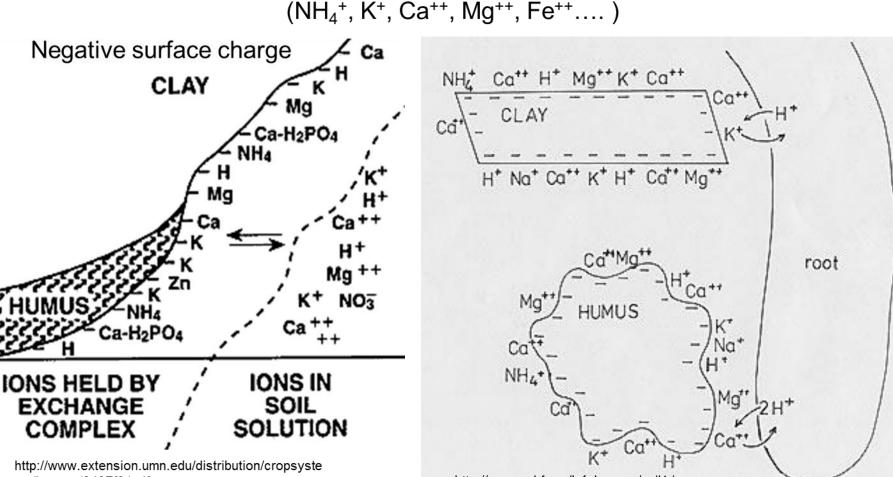


- P fixation

## **Cation Exchange Capacity**

#### Cation Exchange Capacity

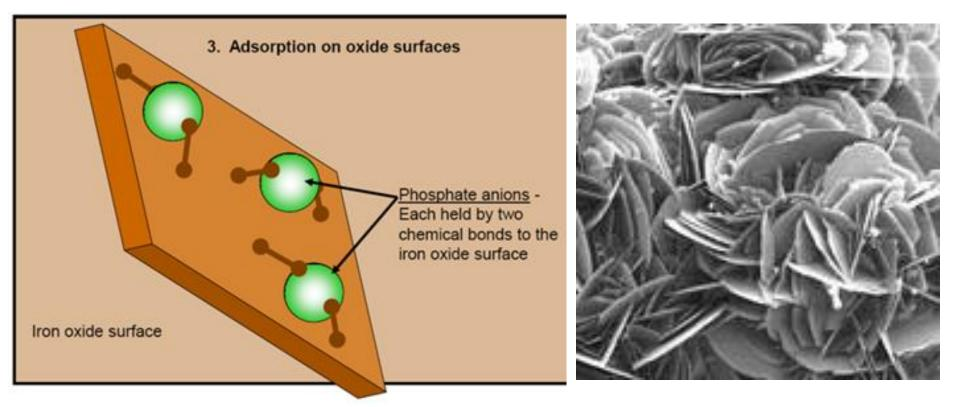
CEC is defined as the degree to which a soil can adsorb and exchange cations



ms/images/6437f01.gif

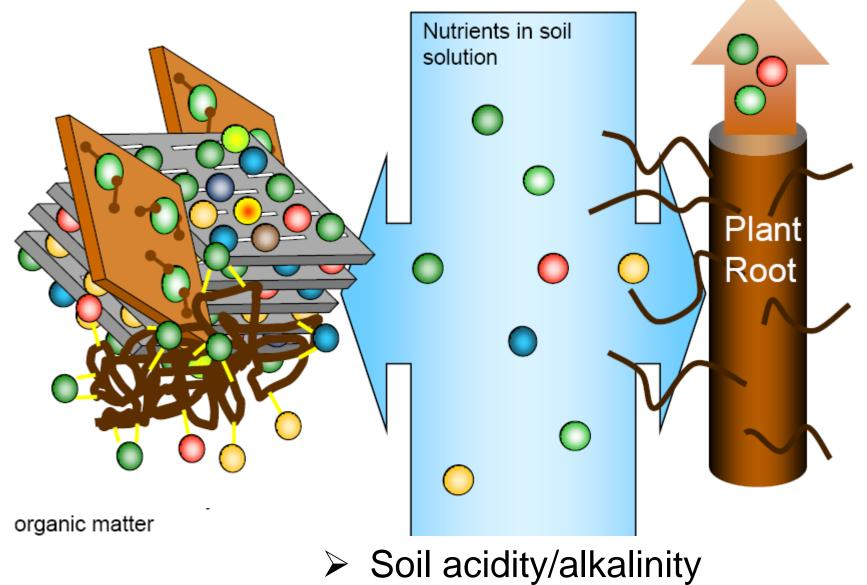
http://www.vabf.org/InfoImages/soil1.jpg

## **Phosphorus Fixation**



 Under acidic conditions P forms strong bonds with Fe and Al clay surfaces
 P is not available for plant use

#### Moving nutrients from soil to plants



## Soil Acidity and Alkalinity

#### Acid Soils

- high rainfall/leaching
- carbonic acid
- organic acids
- oxidation reactions
- synthetic fertilizers
- acid rain

#### **Negative Impacts**

- low fertility (i.e., Ca and P deficiency
- AI toxicity (pH < 5.5) Mn toxicity (pH < 5.5)

#### Alkaline Soils

- arid climates
- carbonate accumulation

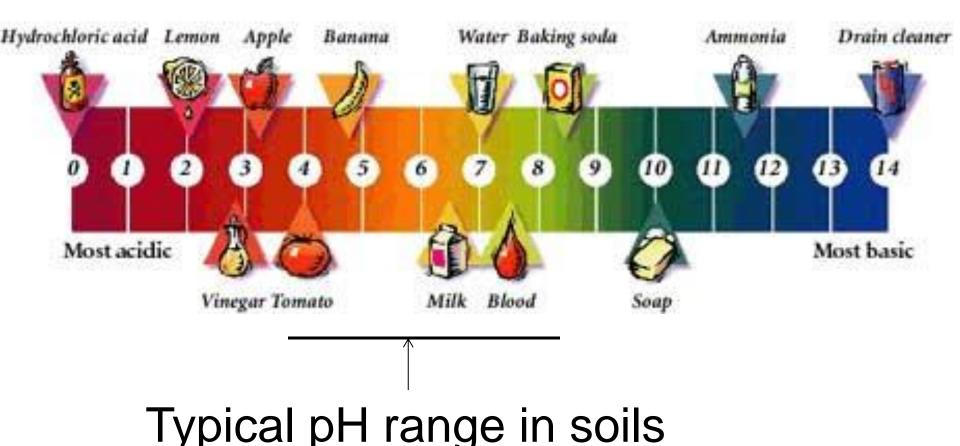
#### sodium accumulation

#### **Negative Impacts**

- micronutrient deficiencies
- P deficiency
- high salinity
- poor drainage

### Soil pH is an Expression of Acidity/Alkalinity

#### The pH Scale



### Soil pH Affects Nutrient Availability

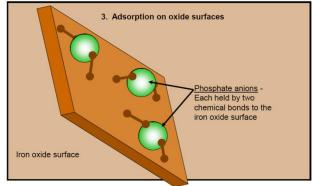
Strongly a	cid	Medium acid	Slightly acid	Very slightly acid	Very slightly alkaline	Slightly alkaline	Medium alkaline	Stro	ngly alkali	n
				Nitro	ogen	1.60.1400				
					horus					1
_				Potas	sium					
				Calc	ium					
_	1.041340048			Magn	esium					
	Irc	on								
	Mang	anese								
C	opper a	and Zin	c							
				Molyb	denum					
4.5 5	5.	5	1 6 (	۱ 6.5	77.	.5	1 I 8 8.	5 9	9.5	

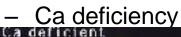
## **Negative Effects of Soil Acidity**



- Low nutrient retention (CEC)
- Nutrient deficiencies
  - P deficiency







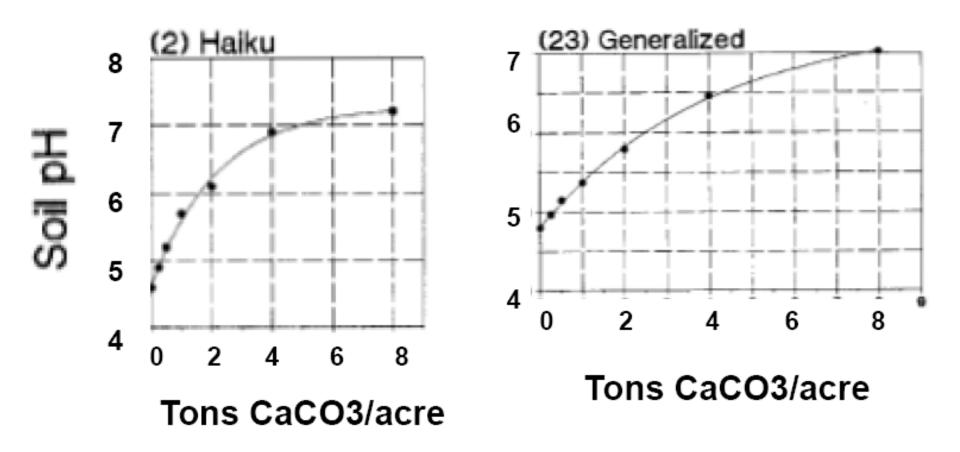


## Liming Corrects Soil Acidity

- To raise pH
  - Reduce existing/potential toxicities (AI & Mn)
  - Increases P availability (reduces P fixation)
  - Supply of Ca & Mg
  - Target pH 6.0 6.5
  - Liming can be expensive because soils are buffered (clay content and OM)
- Liming Materials
  - Calcium carbonate (CaCO<sub>3</sub>)
  - Dolomite
  - Organic matter detoxifies AI

0		
Common name of liming material	Chemical formula (of pure materials)	% CaCO <sub>3</sub> equivalent
Calcitic limestone	CaCO <sub>3</sub>	100
Dolomitic limestone	$CaMg(CO_3)_2$	95–108
Burned lime (oxide of lime)	CaO (+ MgO) <sup>a</sup>	178
Hydrated lime (hydroxide of lime)	$Ca(OH)_2 (+ Mg(OH)_2)^a$	134
Basic slag	CaSiO <sub>3</sub>	70
Marl	CaCO <sub>3</sub>	40-70
Wood ashes	CaO, MgO, $K_2O$ ,	40
Misc. lime-containing by-products	K(OH), etc. Usually CaCO <sub>3</sub> with various impurities	20–100

#### TABLE 9.2 Common Liming Materials: Their Composition and Use



Liming curves for many soil series in Hawaii available online

http://www.ctahr.hawaii.edu/oc/freepubs/pdf/AS-1.pdf

## Soil Organic Matter



## Nutrients present

Nutrients absent



### **Organic Matter Improves Soil Physical Properties**

- OM increases H<sub>2</sub>O infiltration
- OM decreases soil bulk density and increases aeration
- OM increases water retention



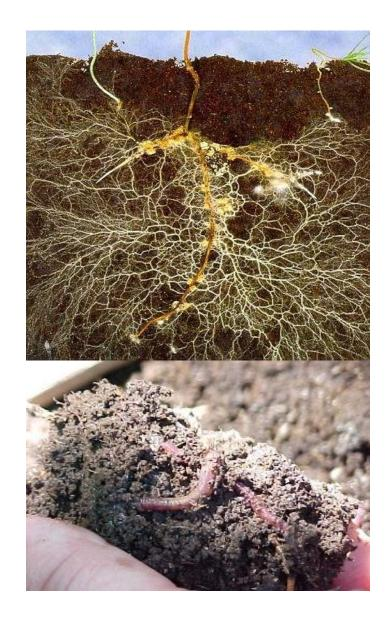
### **Organic Matter Improves Soil Chemical Properties**

- OM increases nutrient availability and supply
- OM increases nutrient retention
- OM detoxifies AI



### Organic Matter Improves Soil Biology

- OM is the food for soil organisms
- OM increases microbial diversity
- Microbial diversity ensures nutrient cycling
  - Biological N fixation
  - mycorrhiza
- Microbial diversity promotes pathogen suppression through competition

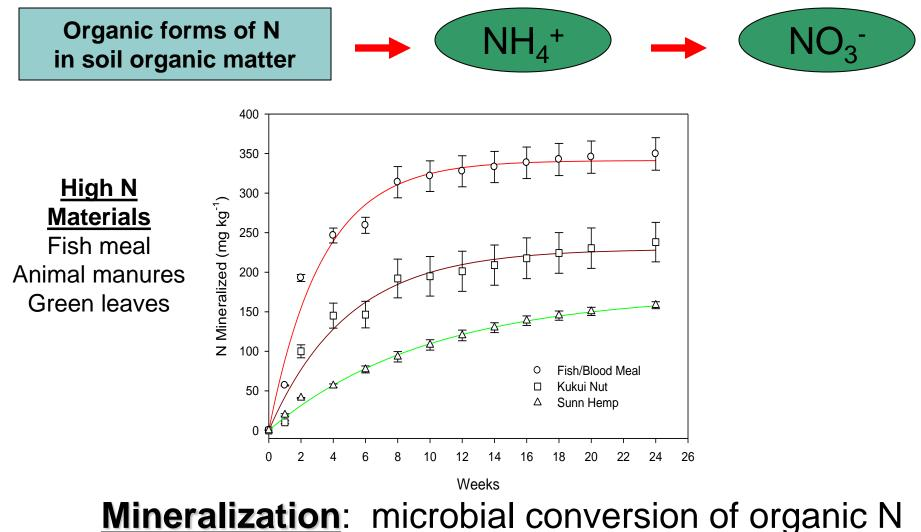


### **Organic Matter Decomposition**

- Decomposition is the physical and chemical breakdown of organic residues
  - Mediated by microbial activity (bacteria/fungi)
  - Source/sink for plant nutrients
  - Creates humus




## **N** Mineralization



into plant available inorganic forms ( $NH_4^+$ ,  $NO_3^-$ )

# **N** Immobilization



**Immobilization**: assimilation of inorganic N forms  $(NH_4^+, NO_3^-)$  into the microbial biomass

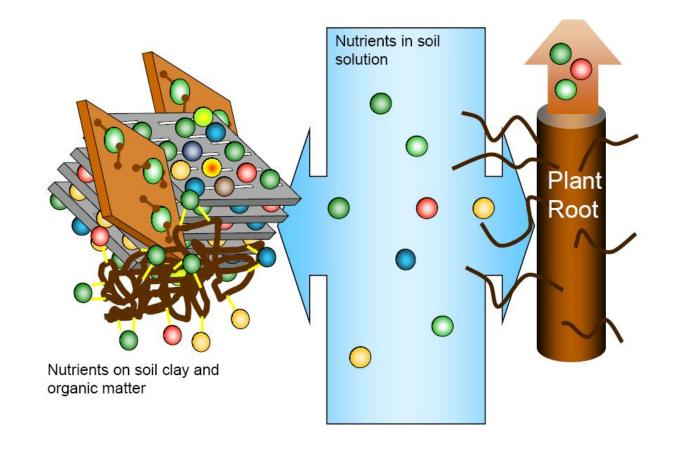
### High C Materials

- Wood chips
- Saw dust
- Coconut husk
- Dried leaves

# Soil Fertility Depends on:

Amount of clayType of clay

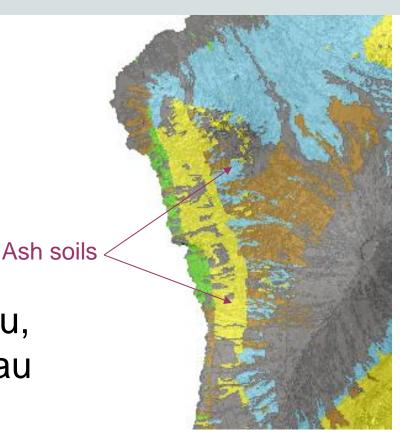
- Soil Organic Matter
- Soil Acidity



# **Properties of Ash Soils**

## **Properties**

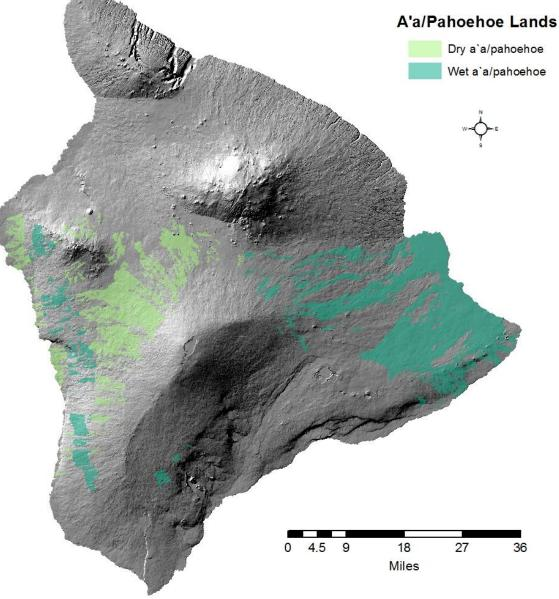
- light (low bulk density)
- high organic matter content
- slightly acidic to acidic
- high P fixing capacity
- soil series: Hanipoe, Honuaulu, Kealakekua, Apakuie, Honaunau



Soil Series	Rainfall (in/yr)	OC %	рН	Ca ppm	Mg ppm	K ppm
Apakuie	30	14.2	6.7	4,320	432	702
Honuaulu	65	19.2	5.6	800	240	273

# A`a/Pahoehoe Soils





# Physical Properties of A`a Soils

- Dominated by coarse materials (80%)
- Minimal clay content
- Very low water retention capacity (droughty)
- Excessively well-drained
- Extremely difficult to cultivate

# Chemical Properties of A`a Soils

Soil Series	Rainfall	рΗ	Org. C	TN	Ca	K	Mg
	in/yr		%	/ 0		ppm	
Kaimu	20-50	5.7	13.5	0.97	8,200	273	1,104
Kekake	20-50	4.8	21	1.39	2,900	-	636
Kahaluu	90->150	4.4	55	1.81	2,480	624	636

- Organic matter is the primary source of nutrient supply and retention
- High nutrient leaching



## **Essential Plant Nutrients**


## **Macronutrients**

Mineral/ Element	Chemical symbol	Main requirement/use by the plant
Macronutrients		
Nitrogen	N	Plant growth; proteins; enzymes; hormones; photosynthesis
Sulphur	S	Amino acids and proteins; chlorophyll; disease resistance; seed production
Phosphorus	Р	Energy compounds; root development; ripening; flowering
Potassium	к	Fruit quality; water balance; disease resistance
Calcium	Ca	Cell walls; root and leaf development; fruit ripening and quality
Magnesium	Mg	Chlorophyll (green colour); seed germination


Micronutrients: B, Cu, Fe, Mn, Zn, Mo, Ni, Co, Cl

## **Nutrient Mobility in Plants**





### <u>Immobile</u>



# **Nutrient Mobility in Plants**

## <u>Mobile</u>

# Symptoms appear in older leaves first

- nitrogen
- phosphorous
- potassium
- magnesium

## <u>Immobile</u>

Symptoms appear in younger leaves first

- sulfur
- calcium
- boron, iron, manganese, zinc, copper, molybdenum, chloride

# **Nutrient Deficiency Symptoms**

Nitrogen – chlorosis older leaves

- Phosphorus purpling on older leaves
- Potassium chlorosis on edges of older leaves
- Calcium necrosis of growing points
- Magnesium interveinal chlorosis on older leaves
- Sulfur chlorosis on new leaves
- Iron interveinal chlorosis on new leaves
- Manganese mottled interveinal chlorosis on new leaves
- Zinc interveinal chlorosis in bands on new leaves

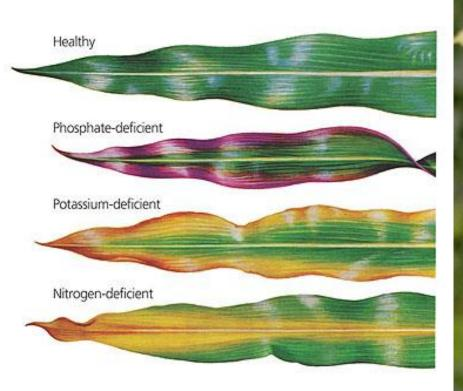
# Diagnosis

- 1. Visual symptoms
- 2. Soil test
- 3. Tissue test





# **Deficiency Symptoms**



IRON DEFICIENT ROSE Photo courtesy of Ray Weil University of Maryland

**Old Leaves** 

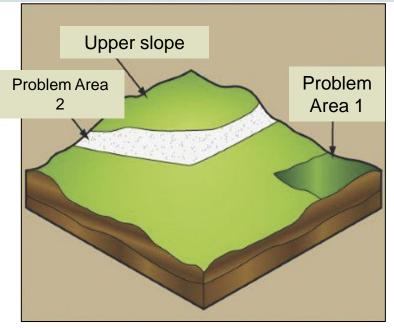
## Soil Tests

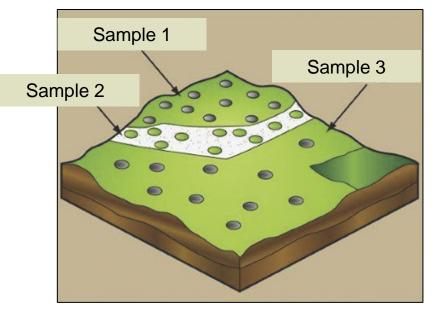
- Soil tests determine how much nutrients are in the soil
- Soil tests are used to make fertilizer recommendations
- Soil tests improve fertilizer application efficiency



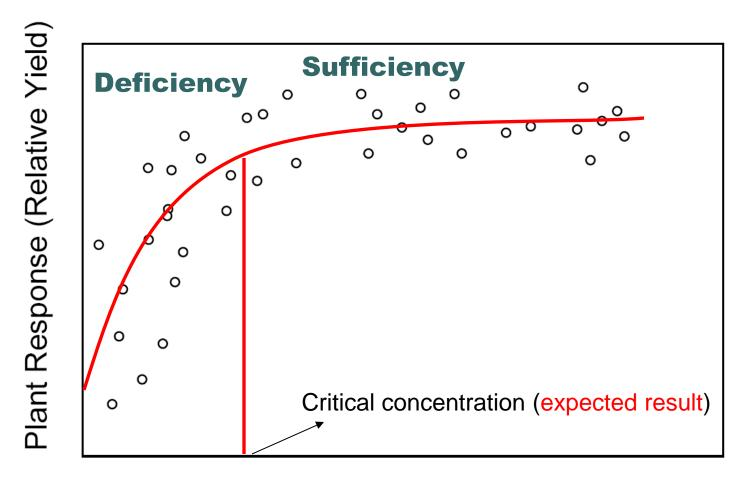
## Soil Testing

- Separate samples for distinct management areas
- Proper depth/s
- Usually 15 to 20 cores, mix well, take sub-sample
- Avoid contamination





## **Soil Test Calibration**



Soil Test Level

## Soil Test Printout

#### CTAHR

College of Tropical Agriculture & Human Resources University of Hawaii at Manoa

#### **Soil/Plant Analysis Report**

Client: PUA LEHUA FARM P.O. Box 959 Attn: Eric Schott Honokaa, Hawali 96727 Date Reported: 03/15/2006 Agent: SATO, DWIGHT, Office: HILO 875 KOMOHANA STREET HILO, HI 96720 981-5199, Fax: 981-5211

Agricultural Diagnostic Service Center

Department of Agronomy and Soli Science 1910 East-West Road, Honolulu, HI 96822 Ph: (808) 956-6706/7980 FAX: (808) 956-2592 Email: adsc@ctahr.hawaii.edu

Sample Information							
Job Control No:	06-036767-001	Map Unit:	KuC	Plant Grown:	OTHER CROP		
Sample Label:	1	Soil Series:	KUKAIAU	Plant to be grown:	OTHER CROP		
Date Received:	3/15/1906	Soil Category:	LIGHT SOIL	Can you till 4~6 in.?	Yes		
Send Copy To		Soil Depth (in):		Test Results Only?	No		
Elevation (ft.):		Latitude:		Longitude:			

LIGHT SOIL						IN	<b>FERPRETAT</b>	ION			
Soil Analysis	Results	Expected	Very Low	1	Low	1	Sufficient	1	High	1	Very High
_pH	6.8	6.15							-		
P_ppm	2002	67.5							a second second		
K_ppm	374	300				-	-				
Ca_ppm	4488	3500	And the Party of the Local Division of the Party of the P				A REAL PROPERTY AND	-			
Mg_ppm OC %	649	700 No criteria	found								
Total N %		No criteria									
Salinity EC		1.25									
S_ppm		No criteria	found								
Fe ppm	48	No criteria	found								
Mn_ppm	14	No criteria	found								
Zn ppm	7.9	No criteria	found								
Cu ppm	9.7	No criteria	found								
B_ppm		No criteria	found								
Mo_ppm		No criteria	found								
Al_ppm		No criteria	found								
OTHER CROP						IN	TERPRETAT	ION			
Plant Analysis	Results	Expected	Very Low	1	Low	1	Sufficient	1	High	1	Very High
N_%		No criteria	found								
P_%		No criteria	found								
K_%		No criteria	found								
Ca_%		No criteria									
Mg_%		No criteria									
S_%		No criteria									
Fe_ppm		No criteria									
Mn_ppm		No criteria									
Zn_ppm		No criteria									
Cu_ppm		No criteria									
B_ppm		No criteria									
Mo_ppm		No criteria									
Al_ppm		No criteria									
NO3 ppm		No criteria	found								

#### Job Control No: 06-036767-001

Problem Description			
Peppers to be grown.			
Fertilizer and Lime Recomm	nendations		
Fertilizer and Lime Recomm Total Nutrient Requirement (Ibs/Acre):	nendations Nitrogen: 175	Phosphorus: 0	Potassium: 0

split into 2 applns.

82

389

#### Comments

Fertilizer:

#### ---- GENERAL INFORMATION ----

46-0-0

o Knowing levels of sulfur and micronutrients in plants is also important. For proper diagnosis, tissue analysis is needed. o Split the fertilizer into several applications, at planting and thereafter once every 3~4 weeks until the total amount has been applied.

o We recommend that you adopt a nutrient monitoring approach by retaining this sample report for comparison with future samples.

#### NOTE:

The interpretations are based on Fact Sheet No. 3 "Adequate Nutrient Levels in Soils and Plants in Hawaii."

To help improve future recommendations, please answer the following questions, photocopy this form and return it to above address. 1. Did you need to modify the recommendation? if so, how?

2. Did your plants improve? Please give unit area yield before and after the recommendation was applied.

#### FEEDBACK

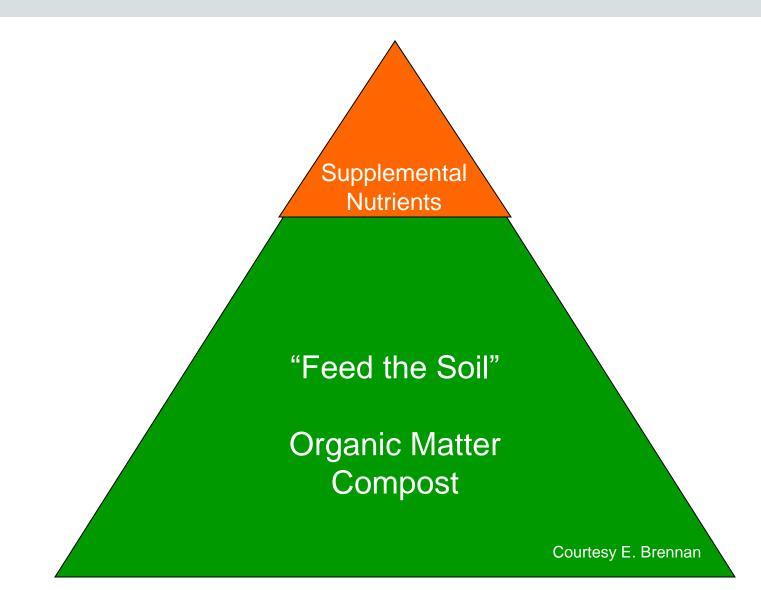
## Soil Test Printout

LIGHT SOIL			and and the second second		INTERPRETATION			
Soil Analysis	Results	Expected	Very Low	Low	Sufficient	High	Very High	
_pH	5.6	6.15					,,,	
P_ppm	9.8	67.5						
K_ppm	223	300						
Ca_ppm	795	3500						
Mg_ppm	280	700						
OC_%	State Judges	No criteria f	ound					
Total N %	million w	No criteria f	ound					
Salinity EC		1.25						

### Fertilizer and Lime Recommendations

Total Nutrient Requirement (lbs/Acre):		Nitrogen: 300	Phosphorus: 989	Potassium: 92
Fertilizer / Lime	Material	Total Amount (lbs/100	sq-ft.) Applications	Cost Estimate (\$/100sq-ft.)
Fertilizer:	10-30-10	6.88	split into 5 applns.	1.38
Lime Material:	Dolomite	3.33	split into 1 applns.	0.734
Ca Material:	Gypsum	16.5	split into 1 applns.	2.98
Mg Material:	Mg-Sulfate	4.52	split into 1 applns.	1.81

# Management for Soil Quality



# **Compost Properties**

- Decomposed organic materials
- Dark material with particle size < 2.5 cm</li>
- No foul odor
- pH = 6.0 7.0
- Balanced nutrient concentrations

# **Benefits of Compost**

### **Soil Physical Properties**

- Improve soil structure
- Increase water retention
- Decrease bulk density

### **Soil Chemical Properties**

- Source of essential nutrients
- Increase nutrient retention (CEC)
- Detoxify Al
- Buffer pH

### Soil Biological Properties

- Increase microbial abundance and diversity
- Create disease suppressive soils

# **N** Fertilizers

### <u>Organic</u>

- Fish meal (≈10% N)
- Feather meal (12 13% N)
- Chicken manure (≈3% N)

## **Conventional**

- Urea (46-0-0)
- Ammonium sulfate (21-0-0)
- 16-16-16
- Calcium nitrate
- Potassium nitrate



# **P** Fertilizers

### **Organic**

- Bone meal (≈12-15% P)
- Rock phosphate (2-5% P)
- Chicken manure (2-3% P)

### **Conventional**

- TSP (0-45-0)
- DAP (18-46-0)
- 10-30-10



Bot Weight 4 thu, / Litt kurs.

# **Potassium Fertilizers**

## <u>Organic</u>

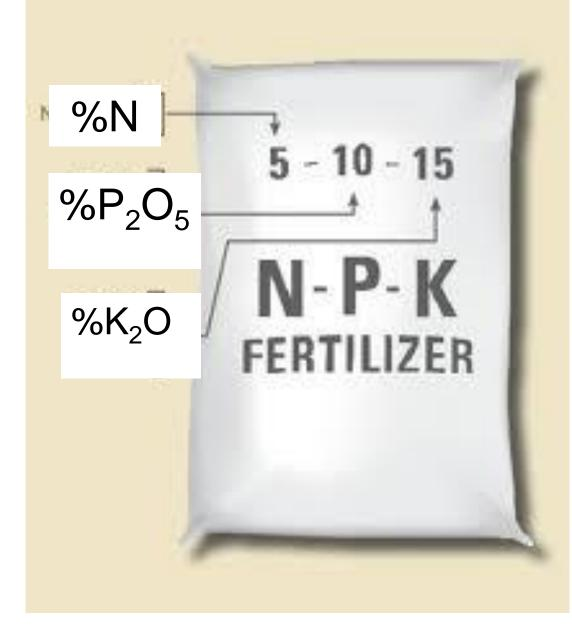
- Wood ash
- Seaweed
- Green sand
- Sulfate of potash (0-0-50)

### **Conventional**

- Muriate of potash: 0-0-60 (49.8% K)
- Sulfate of potash: 0-0-50 (41.5%)



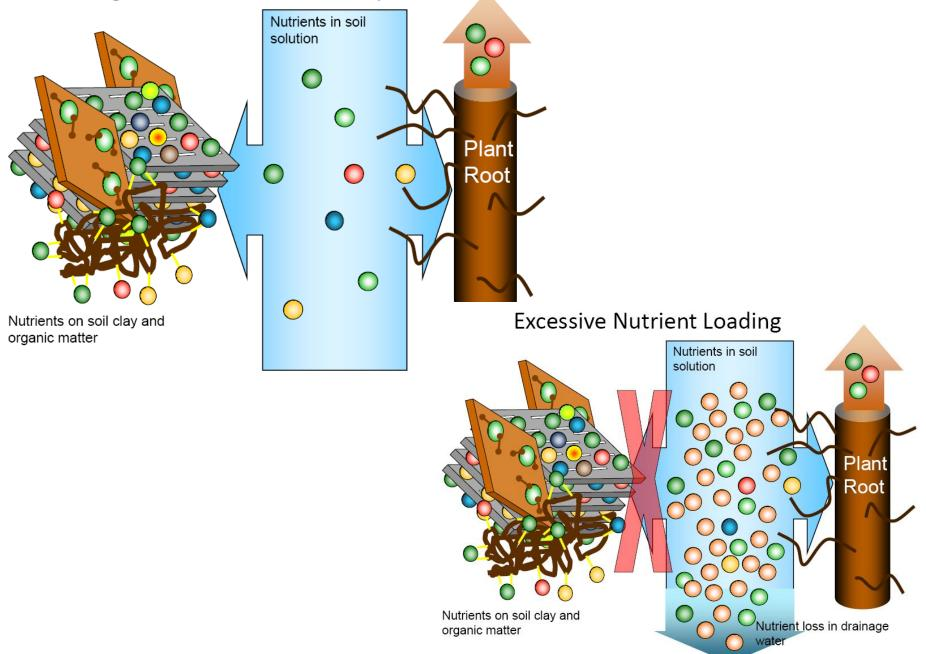
## **Blended Fertilizers**



Common Blends

- 10-10-10
- 16-16-16
- 10-30-10

### Moving nutrients from soil to plants



# High Quality Soil

Good tilth - Low bulk density Well-aerated - Good structure - Good drainage High water retention High capacity to retain and supply nutrients Near neutral pH (6.0 - 7.0)**Biologically diverse and** active

## Summary

 Soils provide critical ecosystem services Clay mineralogy affects soil behavior Soil pH affects nutrient availability Organic matter makes a difference Soils vary on the landscape If we know our soils we can manage